

Department of Agricultural and Resource Economics, Fort Collins, CO 80523-1172

December 2003 ABMR 03-02

The Value of Alternative Warehousing: The Real Option of San Luis Value Potato Storage in Pueblo, CO

By James Pritchett and Susan Hine

Potatoes are a staple vegetable in the American diet accounting for 17% of retail receipts, (ERS, USDA, 1977-2002), with processed potato consumption (66% of total disappearance) increasing at a rate of 5% per annum. Fresh potato consumption remains stagnant at 48 to 50 pounds per capita (Hine, Loureiro, Meyer, 2001). This poor performance is especially problematic for potato cooperatives in Colorado's San Luis Valley. Fresh potatoes significantly contribute to the Valley's gross agricultural receipts generating \$200 million or 63% of total receipts in 2001 (Figure 1).

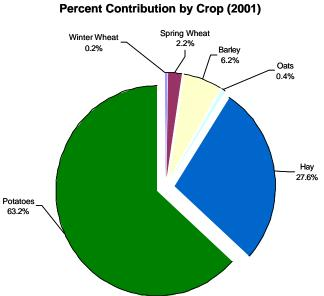


Figure 1. San Luis Valley Agriculture Receipts Percent Contribution by Crop (2001)

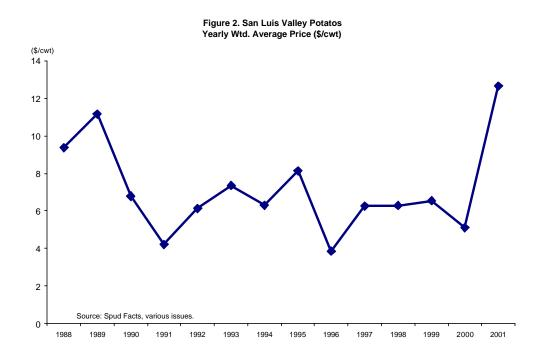
Facing limited demand growth, cooperatives in the Valley seek opportunities to increase net profit margins and members' equity, and one of these opportunities is a warehouse expansion in Pueblo, CO with concurrent integration into potato trucking. These investments are meant to overcome geographic, transportation and product degradation challenges.

Colorado State University and U.S. Department of Agriculture cooperating. Cooperative Extension programs are available to all without discrimination.

The San Luis Valley is surrounded by mountain ranges. Rail shipments require six locomotives to negotiate La Veta Pass (9,400 feet) in order to reach the primary railhead in Pueblo, Colorado. Semi-tractor trucks must also negotiate La Veta Pass, and potato cooperatives do not own trucks with which to ship potatoes. Commercial shipments are made on a back-haul basis alone, and few back-haul trucking opportunities exist.

Because of these difficulties, San Luis Valley potato cooperatives believe that they miss opportunities to fill buyers' inventory needs during the marketing year, and growers also believe that potato sales to these buyers would increase if the lead-time for orders were reduced. Furthermore, potatoes must be shipped through difficult conditions and significant degradation of the potato product can occur. An additional warehouse/processing facility, located closer to potato resellers, will allow the cooperative to better meet customer needs, and decrease potato losses due to degradation. The question, then, is how much would sales have to expand in order to make the investment feasible.

A warehouse investment is not without risk. Initial capital is nearly \$1 million when packaging machinery is included. In addition, fresh potato prices tend to be volatile with as much as 111% change in the marketing year average price from one year to the next (Figure 2).



Finally, additional sales from new warehouse facilities may actually come at the expense of existing sales, and thus cannibalize the cooperative's market share. Appropriate assessment of the investment opportunity should include a means of characterizing volatility, the size of the investment, the potential for sales cannibalization and the flexibility to abandon the investment if deemed appropriate.

A real options methodology is used to meet these objectives. A contribution of the study is demonstrating how real options may be used to address agribusiness marketing and investment problems, which has received limited attention in the agribusiness literature. A description of the real options methodology can be found in AFR 03-01 Real Option Analysis: An Overview of the Process and How It Can Be Applied to Agribusiness by Hine and Pritchett.

Why real options? The cooperative is facing a capital budgeting problem implying present value analysis (NPV) or real options analysis (RO). A difference between RO and NPV is how uncertainty is modeled and the degree to which managerial flexibility is considered. RO analysis treats underlying processes (such as the price or revenue generating processes) as stochastic so that revenue volatility may change during the project's duration. RO allows quantitative assessment of flexible expansion investments under conditions of varying risk. Given potato price volatility and managerial flexibility, RO analysis is appropriate for the warehouse investment problem.

When modeling the real option of warehouse expansion, it is assumed that historical price volatility is representative of future price volatility. The warehouse is located in Pueblo, CO and is near a primary railhead and two interstate highways. The facility can pack and process 400,000 cwt of potatoes a year, and capital investment costs are \$990,000. Sensitivity analysis examines how much sales must expand to encourage investment over a wait-and-see strategy. Table 1 presents the results of the sensitivity analysis, while Figure 3 shows the option value of the investment within a binomial lattice.

Given the current assumptions surrounding discount rates, volatility, revenues and operating costs, and implementation costs, it would seem that in order to execute now, the SLV needs to be able to earn \$1,386,000 (Table 1's Trigger Value). Any amount less than that would necessitate a waiting period for which the option would continue to have value.

Risks are associated with any capital expansion, but even taking into account the extreme volatility of the potato market, we would recommend that the SLV producers think hard about expanding their current distribution market by adding another warehouse.

Increase In Sales	100%	90%	80%	70%	60%	50%	45%	40%
Profit	\$9,862,000	\$8,421,000	\$6,979,000	\$5,537,000	\$4,095,000	\$2,654,000	\$1,300,000	\$1,212,000
Trigger	\$1,386,000	\$1,386,000	\$1,386,000	\$1,386,000	\$1,386,000	\$1,386,000	\$1,386,000	\$1,386,000
NPV	\$8,272,200	\$6,928,620	\$5,584,110	\$4,239,590	\$2,895,080	\$1,551,500	1,300,000	\$206,990
Strategy	Execute	Execute	Execute	Execute	Execute	Execute	Delay 7 years	Delay > 7 years

Table 1 Profit, Trigger Investment Level, Net Present Values at Various Sales Increase Levels

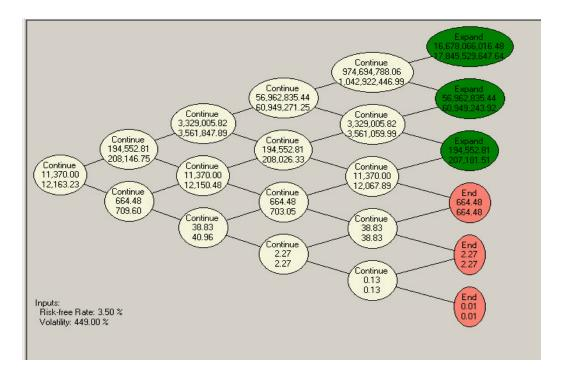


Figure 3. Investment Values and Investment Option Values

Works Cited

ERS.USDA. Vegetable, US Cash Receipts 1977-2001. http://www.ers.usda.gov/Briefing/Potatoes/Data/cashreceipts.xls

Colorado Agricultural Statistics Service 2002.

Hine, S., M. Loureiro and S. Meyer. Strategic Marketing Plan.