

Data Book

February 2004

Budget Office

Introduction

The Fort Lewis College Data Book is a compilation of financial information and graphs which can be used to show history and trends in many areas at Fort Lewis College. Assembling the information in a single document aids in dissemination of financial information about the College. The Data Book is updated and reissued each Winter.

Information contained in the following tables was prepared by:

Michael Arries, Budget Analyst Intern Gary Goold, Controller Joseph Perino, Director of Facilities Planning Michele Peterson, Director of Budgets Amy Yeager, Director of Institutional Research

The Data Book is divided into three sections: *Student Information, Financial Information,* and *Staffing Information*. Sources of information are listed in the *Appendix*. Additional detail may be obtained by contacting the Budget Office.

Suggestions for additional information to be included in future editions of the Data Book should be directed to the Budget Office.

Michele Peterson Director of Budgets

Table of Contents

Student Information

Fall Headcount and Fiscal Year Full-Time Equivalent (FTE)	1
FTE Trends by Residency ~ Ten-Year History	2
Student Residency by State	3
Students by Ethnic Origin	4

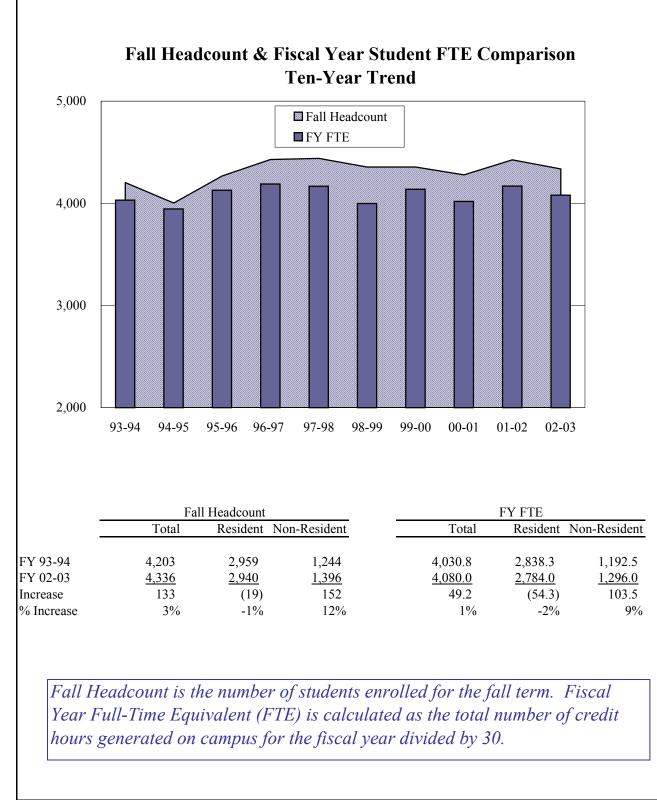
Financial Information

Education & General Revenue Sources ~ Actual	_ 5
Education & General Expenditures ~ Actual	_ 6
Native American Tuition Waivers and Headcount	_ 7
Tuition Rates ~ Ten-Year History	_ 8
Tuition Rates ~ Comparison with Selected Colorado Institutions	_ 9
Mandatory Student Fees ~ Ten-Year History	_ 10
Mandatory Student Fees ~ Comparison with Selected Colorado Institutions	_ 11
Mandatory Student Fee Revenue ~ Five-Year History	_ 12
Parking Charges	_ 13
Room and Board Rates ~ Ten-Year History	_ 14
Room and Board Rates ~ Comparison with Selected Colorado Institutions	_ 15

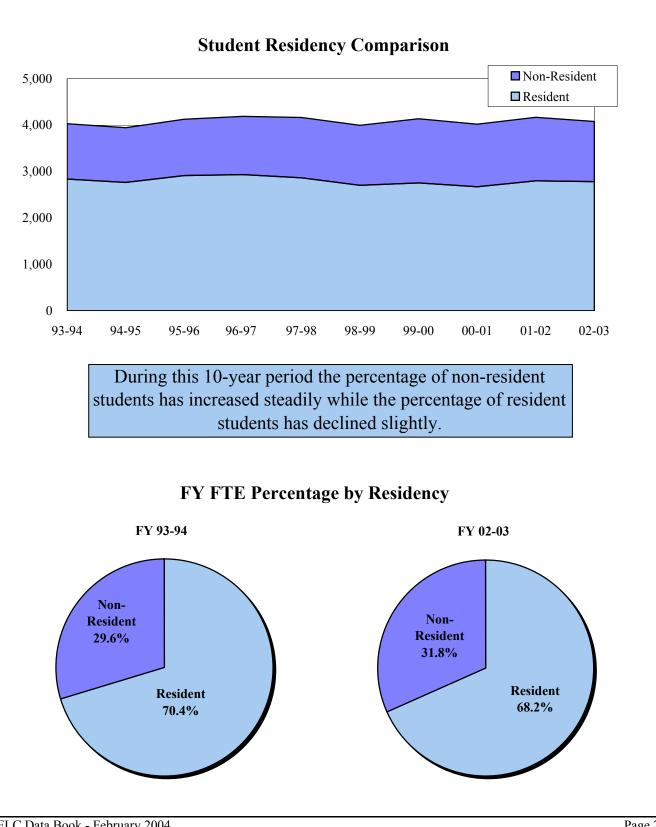
Staffing Information

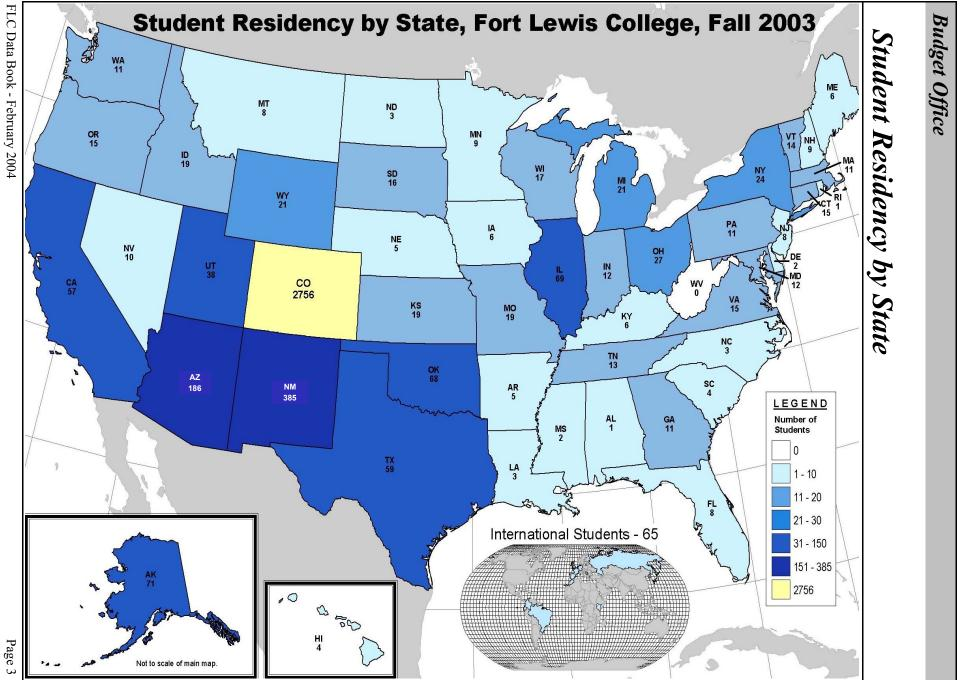
_ 16
_ 17
_ 18
_ 19
_ 20
21
_ 22
24

Fall Headcount & Fiscal Year Full-Time Equivalent (FTE)

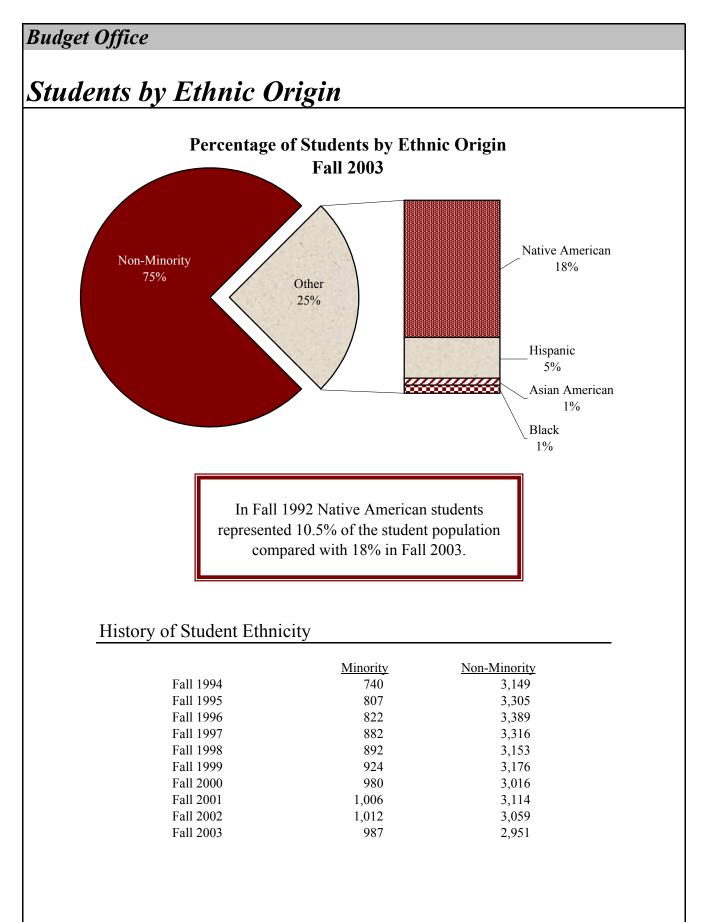


FTE Trends by Residency ~ Ten-Year History



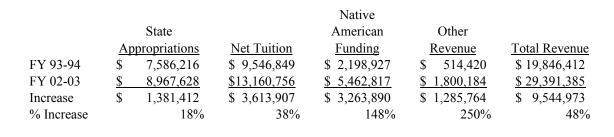


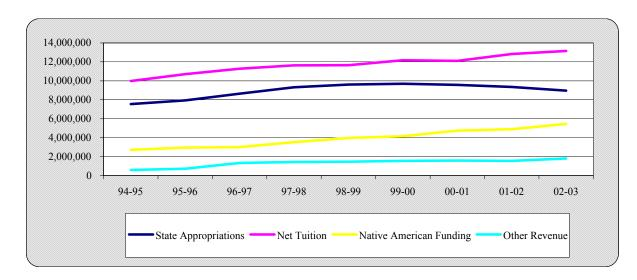
Page 3



Education & General Revenue Sources ~ Actual

Ten-Year Revenue Comparison

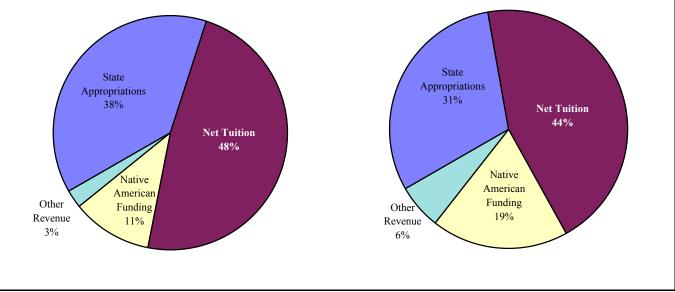




Ten-Year Percentage Comparison

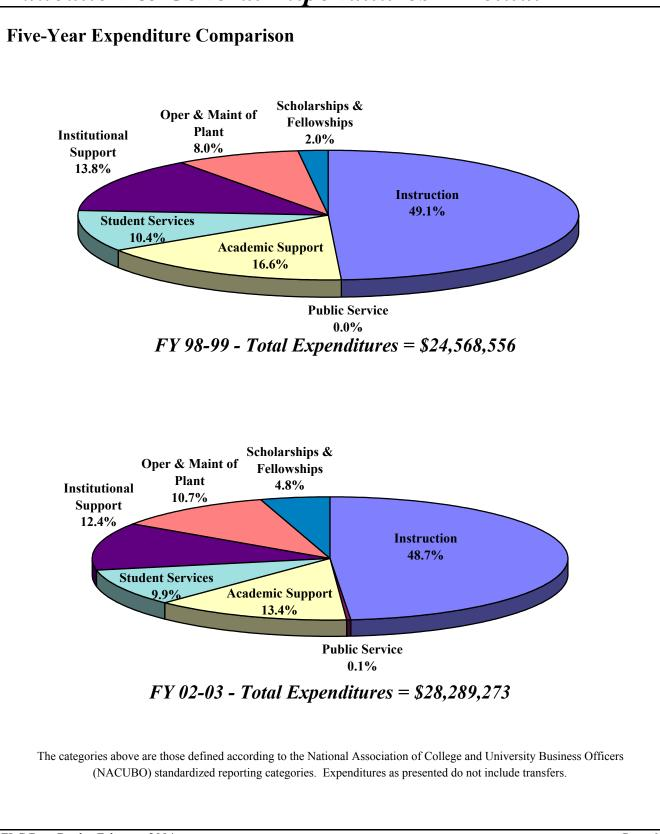


FY 02-03





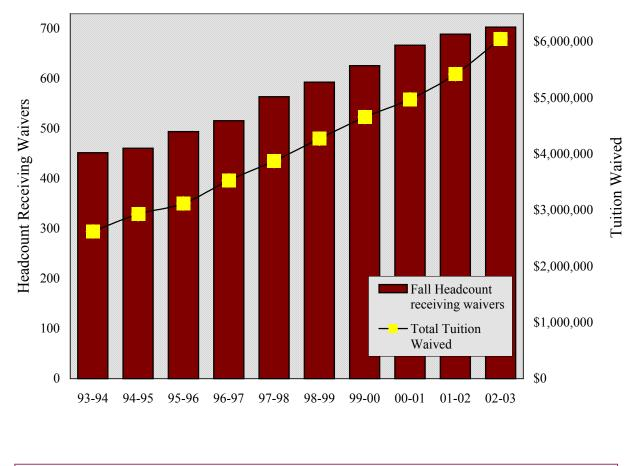
Education & General Expenditures ~ Actual



Native American Tuition Waivers and Headcount

The original charter of Fort Lewis College, adopted in 1911, contained a clause that "Indian pupils shall at all times be admitted to such school free of charge of tuition "

Fort Lewis College continues to honor this tradition of providing tuition-free education for Native American students.

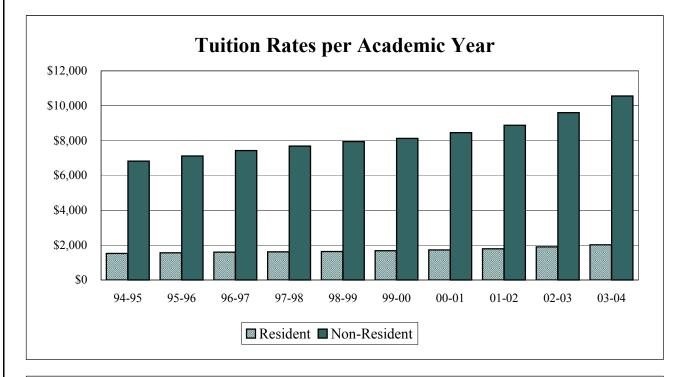


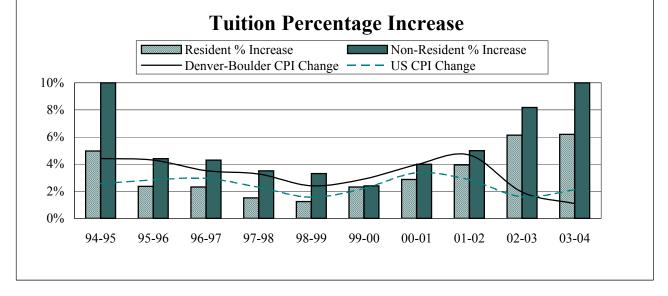
Native American Students

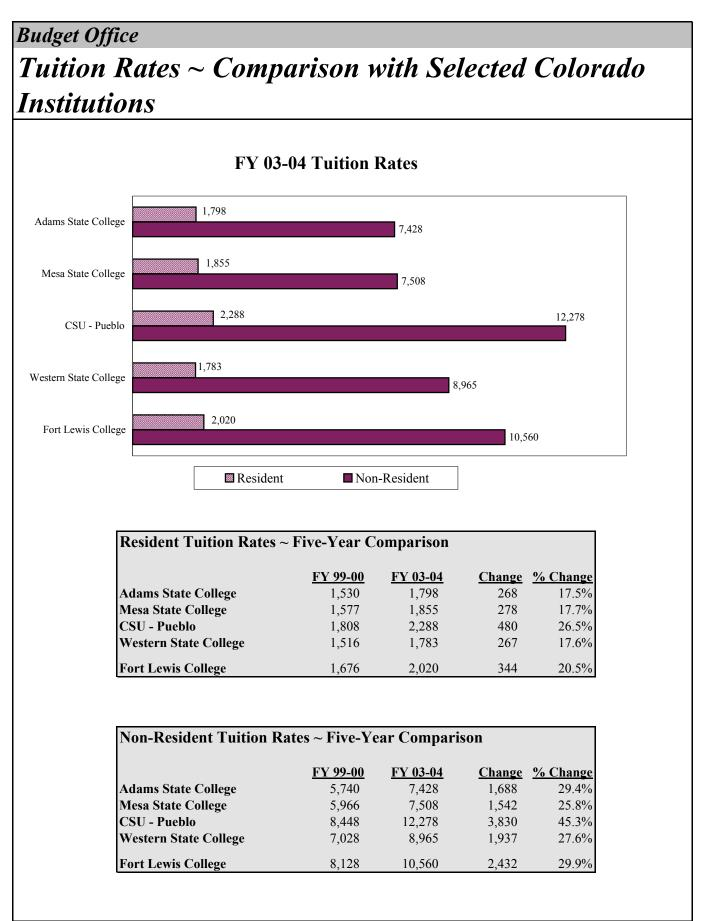
Fall Headcount of Native American students receiving tuition waivers and the amount of tuition waived has increased steadily over the past ten years.

Tuition Rates ~ Ten-Year History

					Compound
					Annual
	<u>FY 94-95</u>	FY 03-04	<u>Total Change</u>	<u>% Change</u>	Growth Rate
Resident	1,522	2,020	498	32.7%	3.2%
Non-Resident	6,818	10,560	3,742	54.9%	5.0%

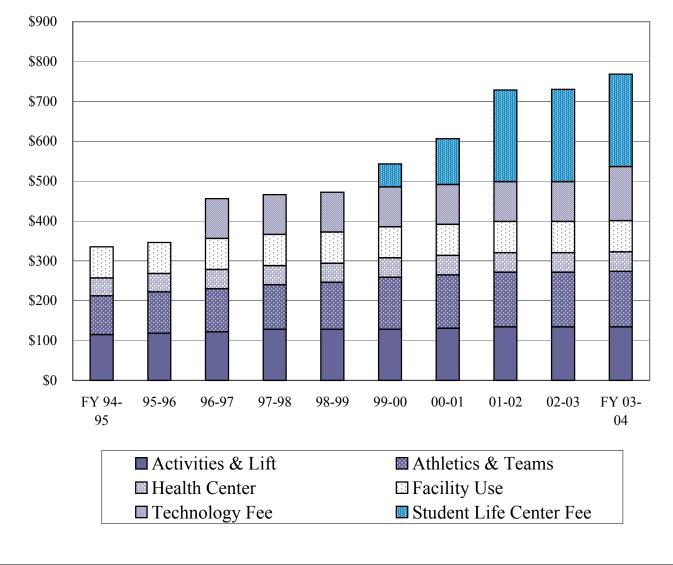




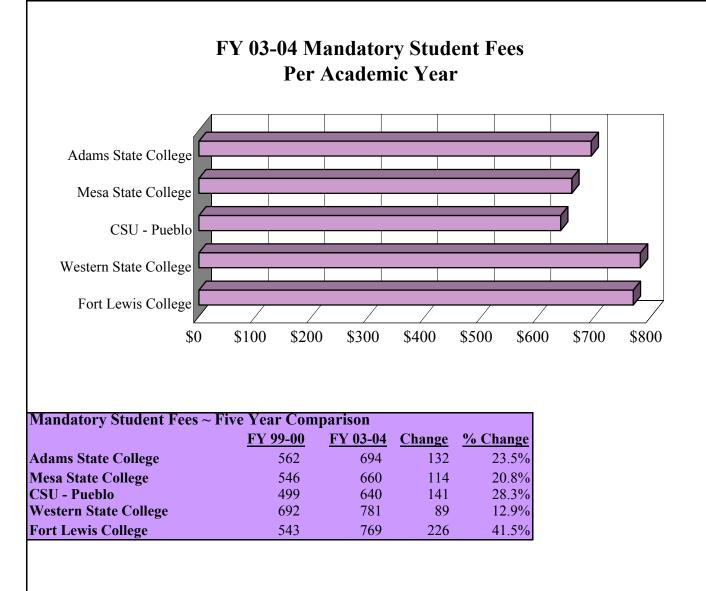


Mandatory Student Fees ~ Ten-Year History

Mandatory Student Fees ~ Per Academic Year									
	<u>FY 94-95</u> <u>FY 03</u>	<u>FY 03-04</u>	<u>Change</u>	<u>% Change</u>					
Activities & Lift	115	134	19	17%					
Athletics & Teams	97	140	43	44%					
Health Center	45	49	4	9%					
Facility Use	78	78	0	0%					
Technology Fee	0	136	136						
Student Life Center Fee	0	232	232						
Total	335	769	434	129%					



Budget Office Mandatory Student Fees ~ Comparison with Selected Colorado Institutions

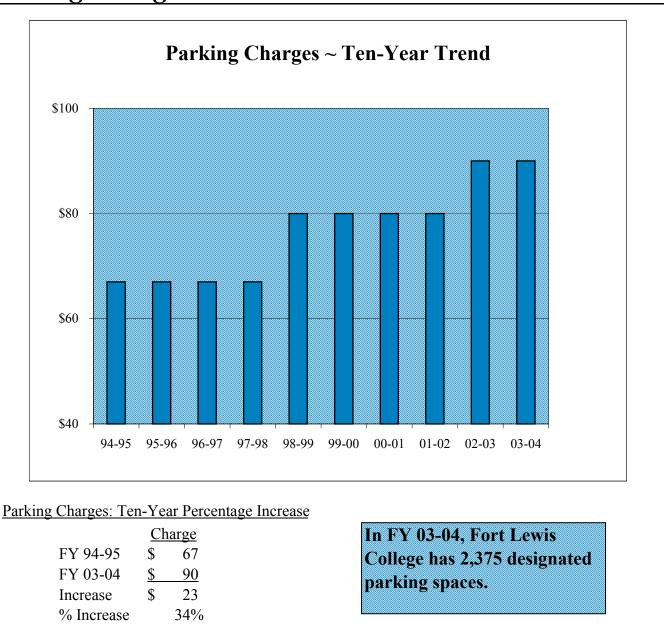


In April 1998 the students at Fort Lewis College voted in support of a mandatory student fee to finance the construction and operation of the Student Life Center, to be phased in over a three-year period beginning FY 99-00. In June 1998 the Board approved the implementation of the fee. The Student Life Center opened September 2001.

Mandatory Student Fee Revenue ~ Five-Year History

		Student Activities <u>& Lift</u>	A	thletics & Sports <u>Teams</u>		Health <u>Center</u>	F	Facilities <u>Use</u>	Те	chnology <u>Fee</u>	St	udent Life <u>Center</u>		<u>Total</u>
FY 99-00 FY 03-04 est. ncrease 6 Increase	\$		\$ \$	538,330	\$	(715)	\$ \$		\$ \$		\$ \$	241,093 1,282,645 1,041,552 432.0%	\$	2,236,860 3,480,443 1,243,583 55.69
				Man	da	tory Stu	de	ent Fee R	lev	enue				
\$4,000,000														
\$3,500,000														
\$3,000,000										_				
\$2,500,000														
\$2,000,000														
\$1,500,000												2 2 2 2 2 2 2 2 2 2 2 2 2 2 2 2 2 2 2		
\$1,000,000														
\$500,000														
\$0		99-00		0	0-0)1		01-02		02-0)3	03-	04 (est.
□ Studen □ Faciliti			&]			thletics of the contract of th		Sports Te Fee	am			n Center nt Life Cen	itei	r Fee

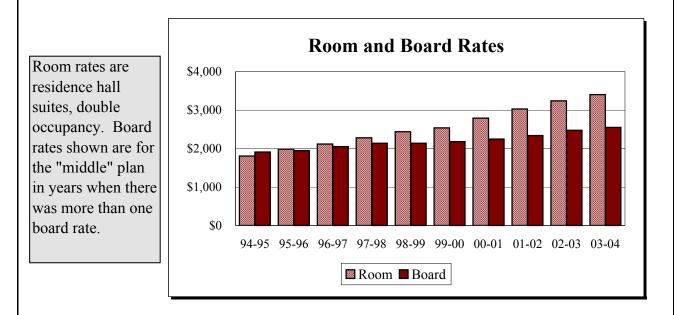
Parking Charges

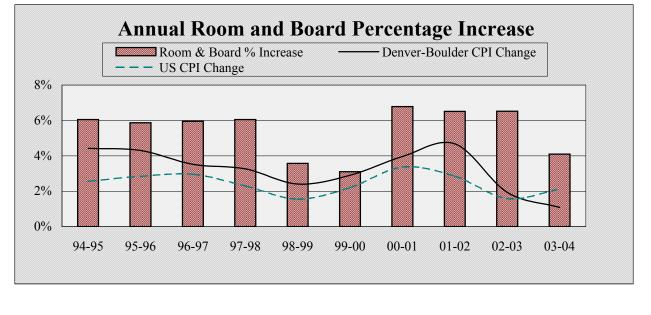


Campus parking is a self-supporting enterprise. That is, revenues from parking are designed to be able to pay for all costs associated with parking, including maintenance and construction. Maintenance requires expenditures to be made for routine repair and chip-seal, along with maintenance of deteriorated parking lots. Construction costs for new parking lots, including sidewalks, storm drainage, lighting, signage, striping, and landscaping are estimated to be \$4,500 per parking space in FY 03-04

Room and Board Rates ~ Ten-Year History

					Compound Annual
Room Rates	<u>FY 94-95</u> 1,808	<u>FY 03-04</u> 3,404	<u>Change</u> 1,596	<u>% Change</u> 88.3%	Growth Rate 7.3%
Board Rates	<u>1,910</u>	<u>2,550</u>	<u>640</u>	33.5%	3.3%
Total	3,718	5,954	2,236	60.1%	5.4%





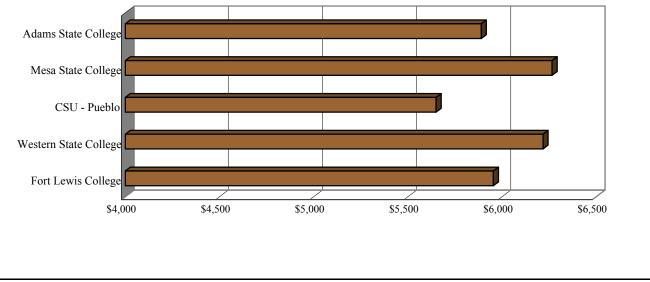
Budget Office Room and Board Rates ~ Comparison with Selected Colorado Institutions

Room Rates											
	<u>FY 99-00</u>	<u>FY 03-04</u>	<u>Change</u>	<u>% Change</u>							
Adams State College	2,580	3,040	460	17.8%							
Mesa State College	2,438	3,106	668	27.4%							
CSU - Pueblo	2,088	2,794	706	33.8%							
Western State College	2,650	3,634	984	37.1%							
Fort Lewis College	2,540	3,404	864	34.0%							

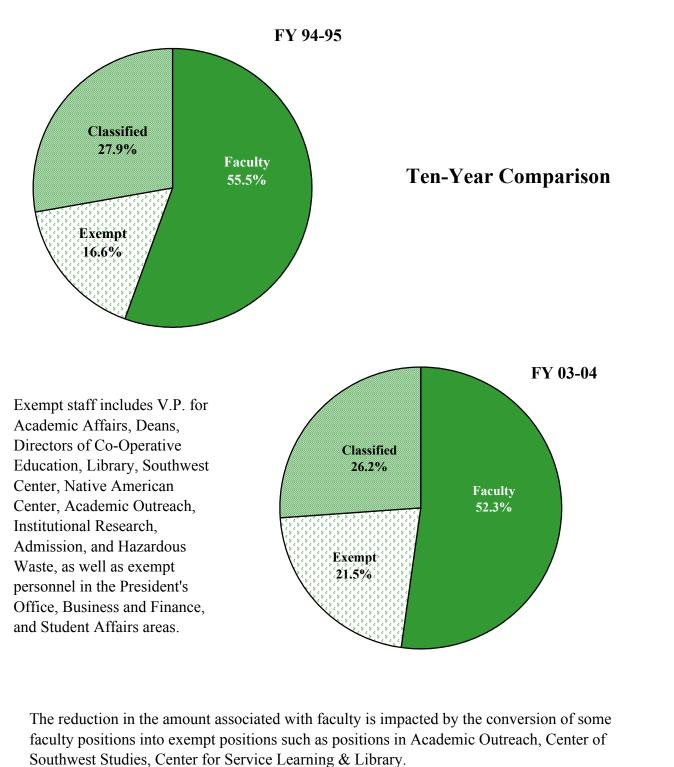
Board Rates											
	FY 99-00	FY 03-04	Change	<u>% Change</u>							
Adams State College	2,400	2,850	450	18.8%							
Mesa State College	2,448	3,160	712	29.1%							
CSU - Pueblo	2,680	2,856	176	6.6%							
Western State College	2,540	2,584	44	1.7%							
Fort Lewis College	2,182	2,550	368	16.9%							

Fort Lewis is on a trimester plan (15 weeks); the other institutions operate on a semester basis (16 weeks).

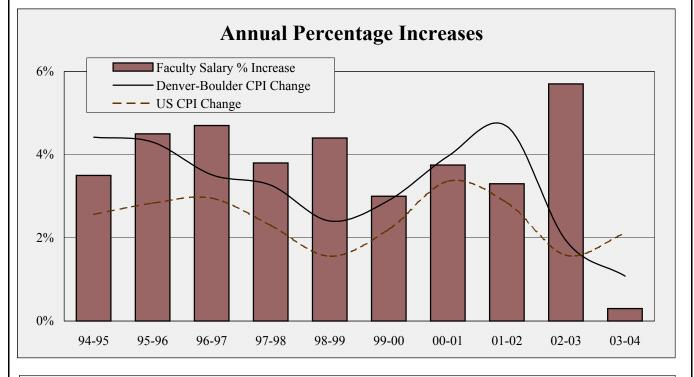
Room and Board Combined ~ FY 03-04

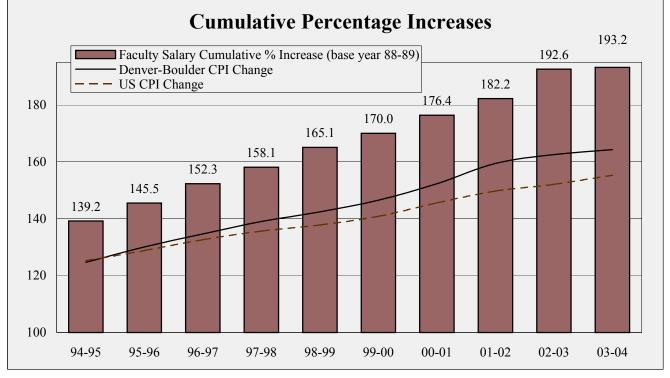


Education and General Salary Distribution History



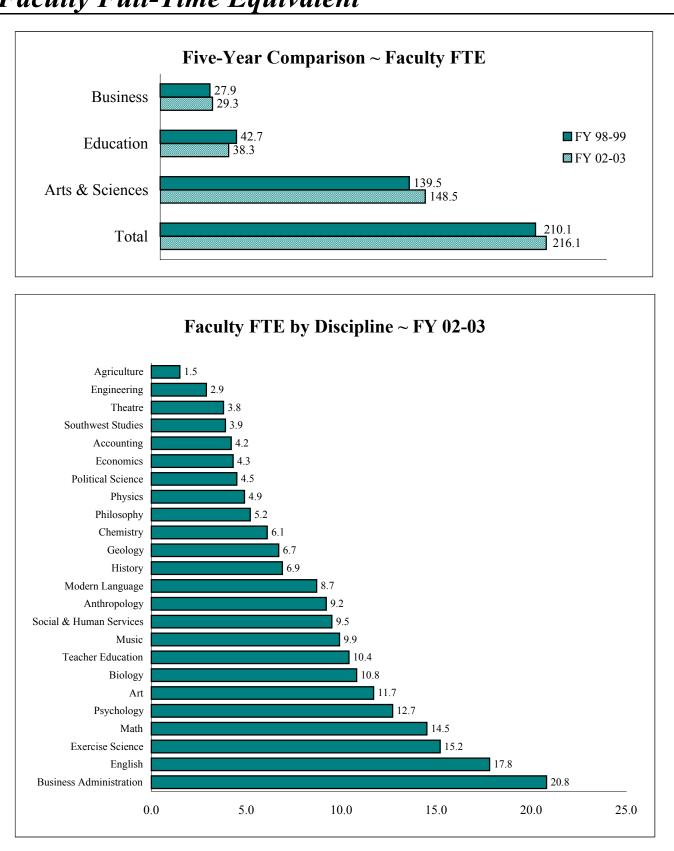
Faculty Salary Increases Compared to CPI



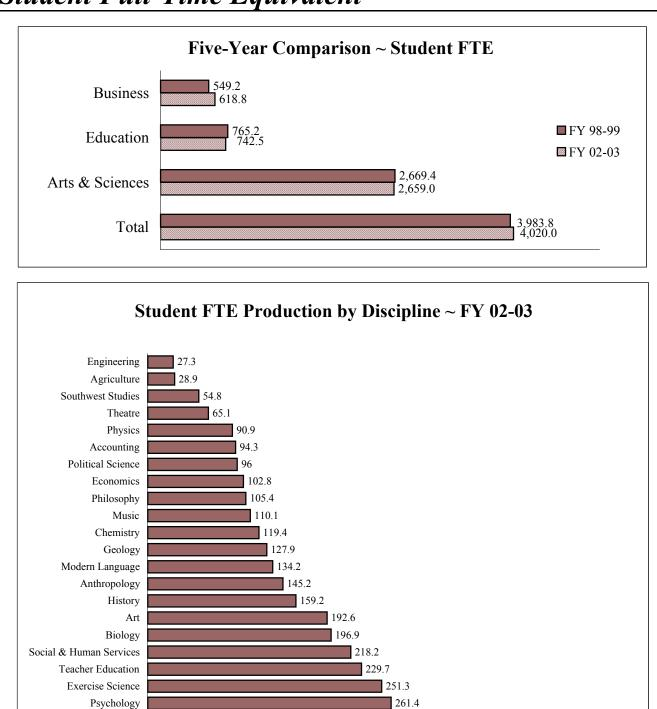


Note: The Budget Office prepares an annual Faculty Salary Study that compares FLC faculty salary averages to national averages, COPLAC (Council of Public Liberal Arts Colleges) institutions, and similar Colorado institutions. Please contact the Budget Office for a copy of this study.

Faculty Full-Time Equivalent



Student Full-Time Equivalent



200.0

275.5

300.0

318.3

421.7

400.0

Business Administration

Math

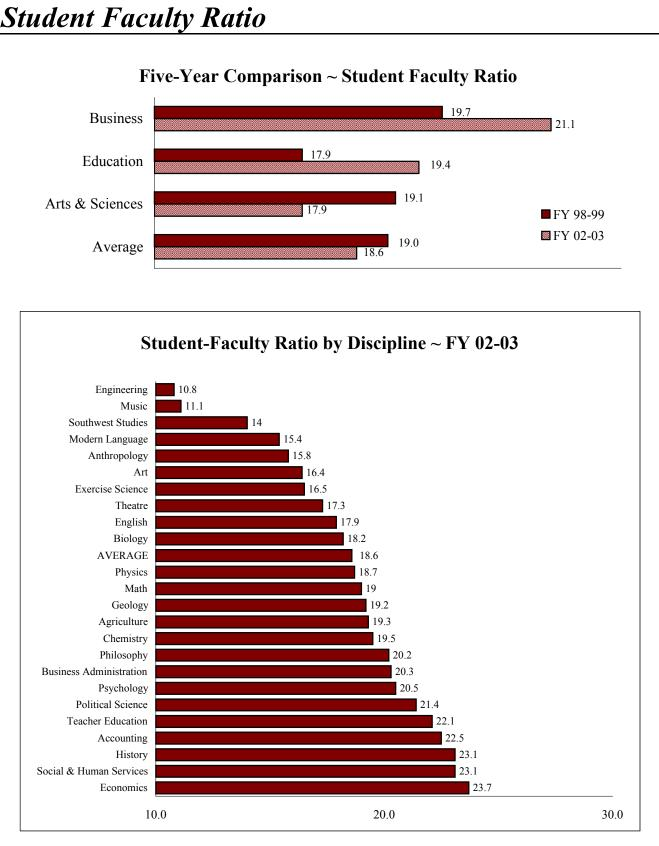
0.0

100.0

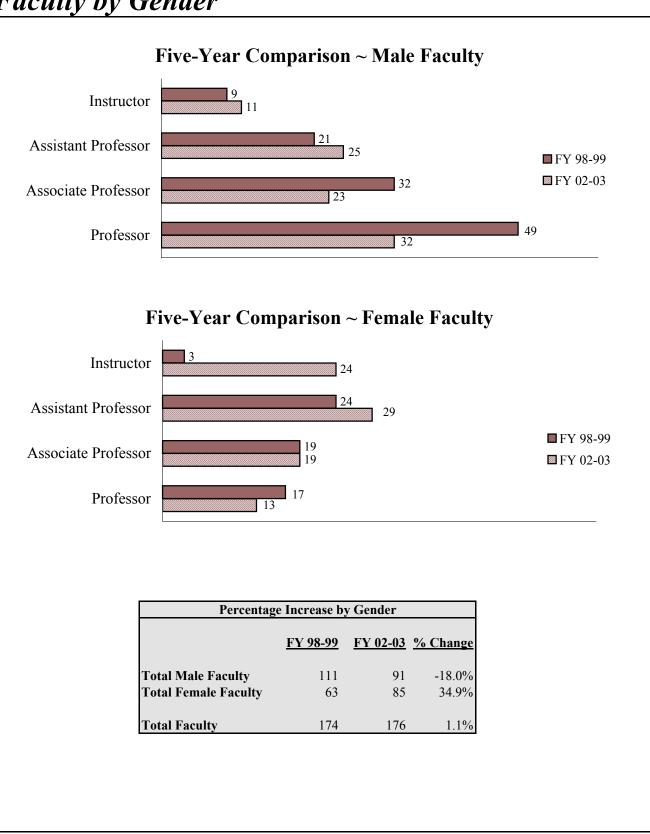
English

500.0

Student Faculty Ratio

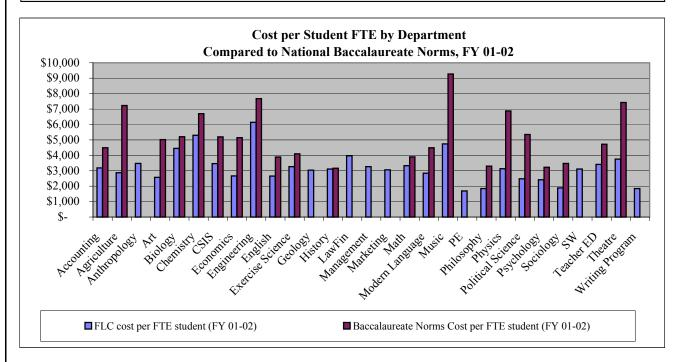


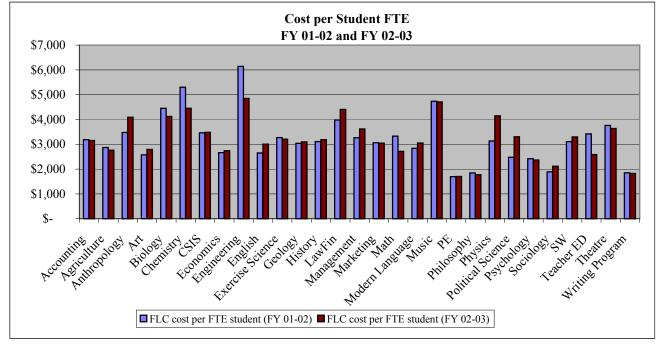
Faculty by Gender



The Delaware Study

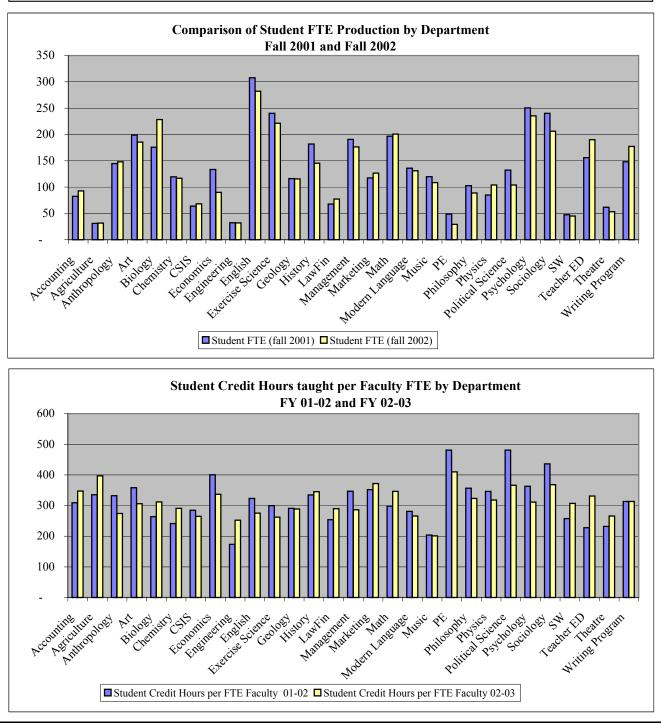
The Delaware Study is an analysis of instructional cost and productivity that was designed by the University of Delaware. The charts on this page show the relationship of FLC's Cost Per Student FTE in FY 01-02 to the norms of other Baccalaureate institutions participating in the survey and FLC's Cost Per Student FTE in FY 01-02 and FY 02-03. Some Departments are included for which no comparative data was available.





The Delaware Study - continued

The charts on this page illustrate the Student FTE taught for Fall 2001 and Fall 2002 and the Student Credit Hours taught per Faculty FTE for FY 01-02 and FY 02-03.



Budget Office Appendix ~ Sources of Information

Student Information

Fall Headcount and Fiscal Year Full-Time Equivalent (FTE) and Fiscal Year FTE Trends by Residency

Data reported in accordance with the Colorado Commission on Higher Education (CCHE) Policy for Reporting Full-Time Equivalent Student Enrollment

Student Residency by State and Students by Ethnic Origin

Office of Institutional Research, Fall 2002-2003

Financial Information

Education & General Revenue Sources ~ Actual

Final Budget Status report FY 91-92 through FY 94-95, and Statement of Revenues, Expenditures, and Other Changes beginning in FY 95-96

Education & General Expenditures ~ Actual

Annual year-end Statement of Current Funds Revenues, Expenditures, and Other Changes (excluding compensated absence expense)

Native American Tuition Waivers and Headcount

Headcount ~ Enrollment Summary Report prepared by Records Office

Tuition Waivers ~ Final Budget Status report beginning in FY 91-92

Tuition Rates ~ Ten-Year History ~ Fort Lewis College Tuition and Fees schedules

Change in CPI ~ Calculated using data from Bureau of Labor Statistics

 $\textbf{Tuition Rates} \sim \textbf{Comparison with Selected Colorado Institutions} \sim \textbf{CCHE Tuition and Fee Reports}$

Mandatory Student Fees ~ Ten-Year History ~ Fort Lewis College Tuition and Fees schedules

Mandatory Student Fees ~ Comparison with Selected Colorado Institutions ~ CCHE Tuition and Fee Reports

Mandatory Student Fees Revenue ~ Five-Year History

Final Budget Status report through FY 01-02 and Original Operating Budget for FY 02-03

Parking Charges ~ Fort Lewis College Tuition and Fees schedules

Room and Board Rates ~ Ten-Year History ~ Fort Lewis College Tuition and Fees schedules

Change in CPI ~ Calculated using data from Bureau of Labor Statistics

Room and Board Rates ~ Comparison with Selected Colorado Institutions ~ CCHE Tuition and Fee Reports

Staffing Information

Education and General Salary Distribution History ~ Fort Lewis College Staffing Patterns

Faculty Salary Increases Compared to Consumer Price Index

Faculty Salary Percentage Increase ~ Academe data reported by Fort Lewis College

Change in CPI ~ Calculated using data from Bureau of Labor Statistics

Faculty Full-Time Equivalent, Student Faculty Ratio and The Delaware Study

Student Faculty Ratios are reported based on CCHE guidelines utilizing CIP discipline categories. The data contained in the Data Book differs as follows: (1) The data are presented based on the departments contained within each of the three schools, (2) For this report Faculty and Student FTE are accounted for in the faculty member's home department, and (3) The data do not contain information relating to COOP Education or to Library. Faculty FTE data do not count academic administrators who teach classes nor medical replacement positions but do include sabbatical replacement and adds back release time approved. Student FTE data do not include student credit hours generated from remedial courses. These actions are consistent with CCHE reporting requirements.

Faculty by Gender and Rank ~ Five-Year Comparison ~ Academe data reported by Fort Lewis College